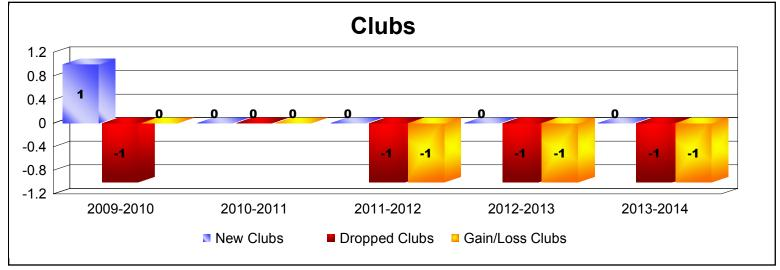
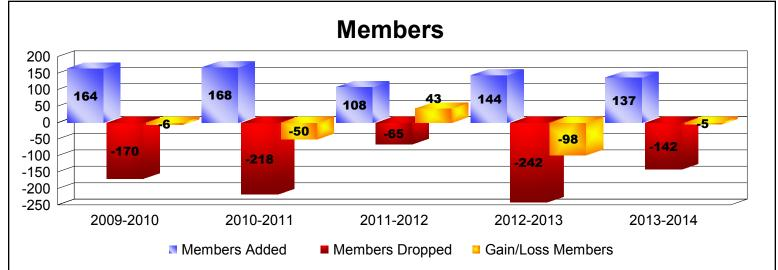
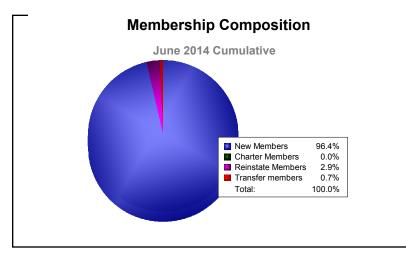
District 110AZ

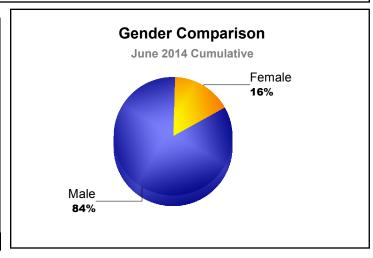
As of June 2014 Cumulative

Year	New Clubs	Dropped Clubs	Gain/ Loss Clubs	New Members	Charter Members	Reinstate Members	Transfer Members	Total Member Added	Total Members Dropped	Gain/ Loss Members
2009-2010	1	-1	0	121	20	2	21	164	-170	-6
2010-2011	0	0	0	161	0	3	4	168	-218	-50
2011-2012	0	-1	-1	97	0	2	9	108	-65	43
2012-2013	0	-1	-1	132	0	8	4	144	-242	-98
2013-2014	0	-1	-1	132	0	4	1	137	-142	-5
Average	0	-1	-1	129	4	4	8	144	-167	-23









MBR0065 Page 1 of 1 9/2/2014 12:29:45PM